Two-color, high-luminance numeric displays

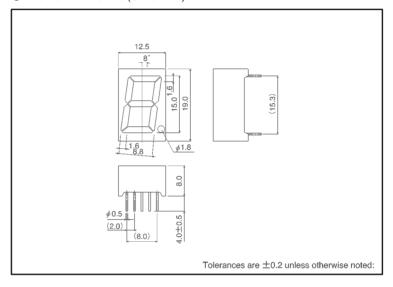
LA-621 AK Series

The LA-621 AK series are two-color, high-luminance numeric displays designed to be used in bright locations. Red, green and orange displays are possible.

Features

- 1) Height of display: 15 mm.
- 2) Dimensions: $12.5 \times 19 \times 8$ mm.
- 3) Common anode and common cathode configurations are available.
- The package surface is coated black and the segments are milky white.
- 5) High luminance, clear display.
- 6) Red, green and orange displays are possible.

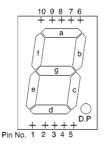
External dimensions (Units: mm)



Selection guide

Emitting color Common	Red / Green		
Anode	LA-621LMA		
Cathode	LA-621LMK		

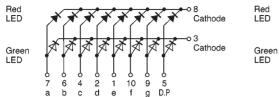
Pin assignments

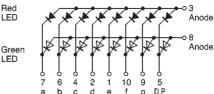


Pin No.	Function			
1	Segment "e"			
2	Segment "d"			
3	Red Common			
4	Segment "c"			
5	Segment "D.P"			
6	Segment "b"			
7	Segment "a"			
8	Green Common			
9	Segment "g"			
10	Segment "f"			

●Internal circuit schematic (example of common cathode)

(example of common anode)





●Absolute maximum ratings (Ta = 25°C)

Parameter	Cumahad	Red	Green	l lmia
	Symbol	LA-621LMA / LMK	Unit	
Power dissipation	Po	1000	480	mW
Power dissipation	P⊳/ seg	125	60	mW
Forward current	lF	50	20	mA
Peak forward current	IFP	80*	60*	mA
Reverse voltage	VR	3	3	٧
Operating temperature	Topr	—25 ~	°C	
Storage temperature	Tstg	-30~	င	

^{*} Pulse width 1ms duty 1 / 10

• Electrical and optical characteristics (Ta = 25°C)

Parameter	Symbol	Conditions	Red		Green			Unit	
			Min.	Тур.	Max.	Min.	Тур.	Max.	Offic
Forward voltage	VF	I=20mA	_	1.75	2.5	_	2.1	2.8	٧
Reverse current	lR	V _R =3V	_	-	10	_	_	10	μΑ
Peak wavelength	λР	I=20mA	_	660	_	_	563	_	nm
Spectral line half width	Δλ	I=20mA	_	25	_	_	40	_	nm

ONot designed for radiation resistance.

Luminous intensity

Color	λР	Туре	Min.	Тур.	Max.	Unit
Red	660	LA-621LMA	14	50	_	mcd
		LA-621LMK				
Green 56	F.C.0	LA-621LMA	9.0	25	_	mcd
	503	LA-621LMK				

Note: Measured at IF = 20mA