

2SC4865

VHF to UHF Wide-Band Low-Noise Amplifier Applications

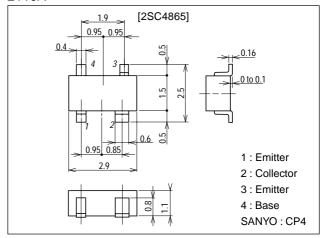
Features

Low noise: NF=1.1dB typ (f=1GHz).
High gain: | S21e | 2=12.5dB typ (f=1GHz).
High cutoff frequency: f_T=7.0GHz typ.

Package Dimensions

unit:mm

2110A



Specifications

Absolute Maximum Ratings at Ta = 25°C

Parameter	Symbol	Conditions	Ratings	Unit
Collector-to-Base Voltage	V _{CBO}		16	V
Collector-to-Emitter Voltage	V _{CEO}		8	V
Emitter-to-Base Voltage	V _{EBO}		2	V
Collector Current	IС		70	mA
Collector Dissipation	PC		200	mW
Junction Temperature	Tj		150	°C
Storage Temperature	Tstg		-55 to +150	°C

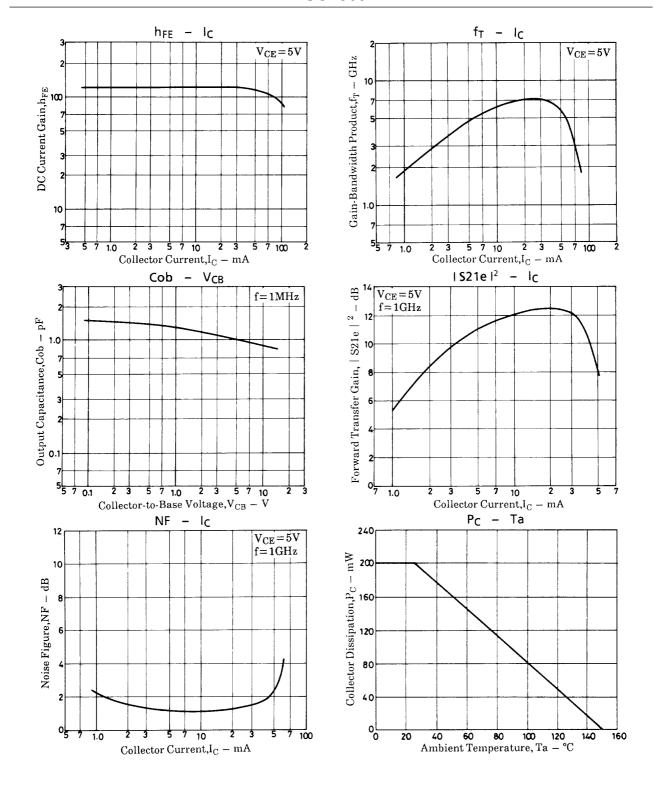
Electrical Characteristics at Ta = 25°C

Parameter	Symbol	Conditions	Ratings			Unit
i diametei	Gymbol	Conditions		typ	max	Offic
Collector Cutoff Current	I _{CBO}	V _{CB} =10V, I _E =0			1.0	μΑ
Emitter Cutoff Current	I _{EBO}	V _{EB} =1V, I _C =0			10	μΑ
DC Current Gain	h _{FE}	V _{CE} =5V, I _C =20mA	60*		270*	
Gain-Bandwidth Product	fΤ	V _{CE} =5V, I _C =20mA		7.0		GHz
Output Capacitance	Cob	V _{CB} =10V, f=1MHz		0.95	1.4	pF
Forward Transfer Gain	S21e ²	V _{CE} =5V, I _C =20mA, f=1GHz	8.5	12.5		dB
Noise Figure	NF	V _{CE} =5V, I _C =7mA, f=1GHz		1.1	2.0	dB

* : The 2SC4865 is classified by 20mA h_{FE} as follows : $\begin{bmatrix} 60 & 3 & 120 & 90 & 4 & 180 & 135 & 5 & 270 \end{bmatrix}$ Marking : FN

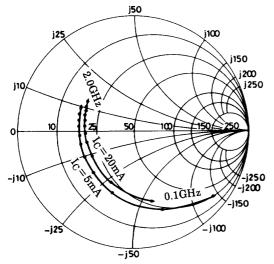
Marking: FN h_{FE} rank: 3, 4, 5

- Any and all SANYO products described or contained herein do not have specifications that can handle applications that require extremely high levels of reliability, such as life-support systems, aircraft's control systems, or other applications whose failure can be reasonably expected to result in serious physical and/or material damage. Consult with your SANYO representative nearest you before using any SANYO products described or contained herein in such applications.
- SANYO assumes no responsibility for equipment failures that result from using products at values that exceed, even momentarily, rated values (such as maximum ratings, operating condition ranges,or other parameters) listed in products specifications of any and all SANYO products described or contained herein.

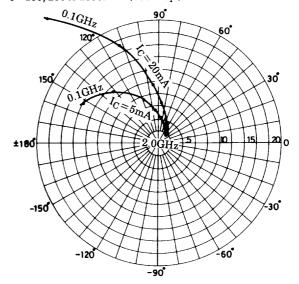


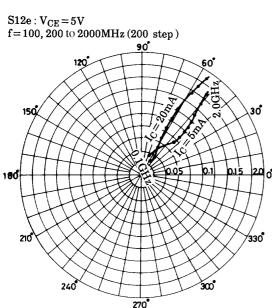
S parameter

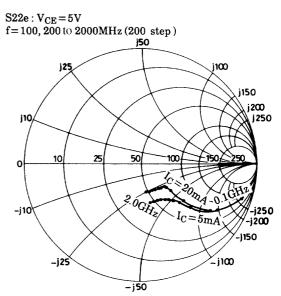
 $\begin{array}{l} S11e: V_{CE}\!=\!5V \\ f\!=\!100,\,200\,{\rm to}\,2000MHz\,(200\,\,{\rm step}\,) \end{array}$



 $\begin{array}{l} S21e:V_{CE}\!=\!5V\\ f\!=\!100,200\,{\rm to}\,2000MHz\,(200\ step\,) \end{array}$







S parameter (Common emitter)

 $V_{CE}=5V$, $I_{C}=5mA$, $Z_{O}=50\Omega$

Freq (MHz)	S ₁₁	∠S ₁₁	S ₂₁	∠S ₂₁	S ₁₂	∠S ₁₂	S ₂₂	∠S ₂₂
100	0.860	-40.0	13.912	152.74	0.034	67.2	0.904	-19.7
200	0.705	-71.2	11.185	132.28	0.054	54.3	0.748	-32.0
400	0.551	-110.99	7.426	109.5	0.074	45.9	0.555	-42.8
600	0.494	-135.61	5.385	95.9	0.086	44.0	0.461	-47.2
800	0.484	-152.6	4.241	86.1	0.097	44.9	0.413	-50.1
1000	0.473	-166.0	3.505	77.7	0.107	45.5	0.385	-54.0
1200	0.478	-176.2	2.993	70.2	0.118	46.7	0.368	-57.2
1400	0.484	175.5	2.617	63.4	0.129	47.8	0.353	-62.5
1600	0.484	168.9	2.329	57.4	0.140	49.3	0.347	-66.8
1800	0.498	163.3	2.102	52.6	0.151	50.0	0.339	-72.2
2000	0.504	156.9	1.946	47.3	0.167	50.8	0.340	-77.5

V_{CE} =5V, I_{C} =20mA, Z_{O} =50 Ω

Freq (MHz)	S ₁₁	∠S ₁₁	S ₂₁	∠S ₂₁	S ₁₂	∠S ₁₂	S ₂₂	∠ S ₂₂
100	0.607	-77.0	27.348	132.4	0.025	58.0	0.706	-35.5
200	0.478	-115.9	17.148	112.3	0.035	53.4	0.478	-43.5
400	0.422	-150.2	9.497	95.7	0.051	57.9	0.337	-44.6
600	0.417	-166.7	6.515	86.3	0.068	61.0	0.296	-45.3
800	0.423	-176.9	4.996	79.2	0.086	62.4	0.280	-47.3
1000	0.429	174.1	4.072	72.4	0.104	61.7	0.270	-52.3
1200	0.435	167.7	3.456	66.2	0.121	61.1	0.263	-56.5
1400	0.449	162.2	3.001	60.7	0.139	59.7	0.254	-63.1
1600	0.455	157.5	2.672	55.6	0.155	58.6	0.251	-68.2
1800	0.465	153.4	2.388	51.4	0.170	57.4	0.246	-74.9
2000	0.477	148.2	2.208	46.8	0.188	56.0	0.248	-81.2

- Specifications of any and all SANYO products described or contained herein stipulate the performance, characteristics, and functions of the described products in the independent state, and are not guarantees of the performance, characteristics, and functions of the described products as mounted in the customer's products or equipment. To verify symptoms and states that cannot be evaluated in an independent device, the customer should always evaluate and test devices mounted in the customer's products or equipment.
- SANYO Electric Co., Ltd. strives to supply high-quality high-reliability products. However, any and all semiconductor products fail with some probability. It is possible that these probabilistic failures could give rise to accidents or events that could endanger human lives, that could give rise to smoke or fire, or that could cause damage to other property. When designing equipment, adopt safety measures so that these kinds of accidents or events cannot occur. Such measures include but are not limited to protective circuits and error prevention circuits for safe design, redundant design, and structural design.
- In the event that any or all SANYO products(including technical data, services) described or contained herein are controlled under any of applicable local export control laws and regulations, such products must not be exported without obtaining the export license from the authorities concerned in accordance with the above law.
- No part of this publication may be reproduced or transmitted in any form or by any means, electronic or mechanical, including photocopying and recording, or any information storage or retrieval system, or otherwise, without the prior written permission of SANYO Electric Co., Ltd.
- Any and all information described or contained herein are subject to change without notice due to product/technology improvement, etc. When designing equipment, refer to the "Delivery Specification" for the SANYO product that you intend to use.
- Information (including circuit diagrams and circuit parameters) herein is for example only; it is not guaranteed for volume production. SANYO believes information herein is accurate and reliable, but no guarantees are made or implied regarding its use or any infringements of intellectual property rights or other rights of third parties.

This catalog provides information as of January, 1999. Specifications and information herein are subject to change without notice.