

SB007W03S

Schottky Barrier Diode (Twin Type - Cathode Common)

30V, 70mA Rectifier

Applications

· High frequency rectification (switching regulators, converters, choppers).

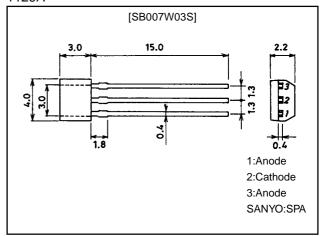
Features

- · Low forward voltage (V_F max=0.55V).
- · Fast reverse recovery time (t_{rr} max=10ns).
- · Low switching noise.
- · Low leakage current and high reliability due to highly reliable planar structure.

Package Dimensions

unit:mm

1129A



Specifications

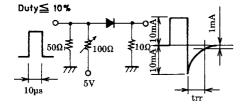
Absolute Maximum Ratings at Ta = 25°C (Value per element)

Parameter	Symbol	Conditions	Ratings	Unit
Repetitive Peak Reverse Voltage	V _{RRM}		30	V
Non-repetitive Peak Reverse Surge Voltage	VRSM		35	V
Average Output Current	Io		70	mA
Surge Forward Current	I _{FSM}	50Hz sine wave, 1 cycle	2	Α
Junction Temperature	Tj		-55 to +125	°C
Storage Temperature	Tstg		-55 to +125	°C

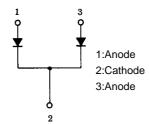
Electrical Characteristics at Ta = 25°C (Value per element)

Parameter	Symbol	Conditions	Ratings			Unit
	Symbol		min	typ	max	Offic
Reverse Voltage	V _R	I _R =20µA	30			V
Forward Voltage	VF	I _F =70mA			0.55	V
Reverse Current	I _R	V _R =15V			5	μA
Interterminal Capacitance	С	V _R =10V, f=1MHz		3.5		pF
Reverse Recovery Time	t _{rr}	I _F =I _R =10mA, See specified Test Circuit			10	ns
Thermal Resistance	Rth(j-a)		450			°C/W

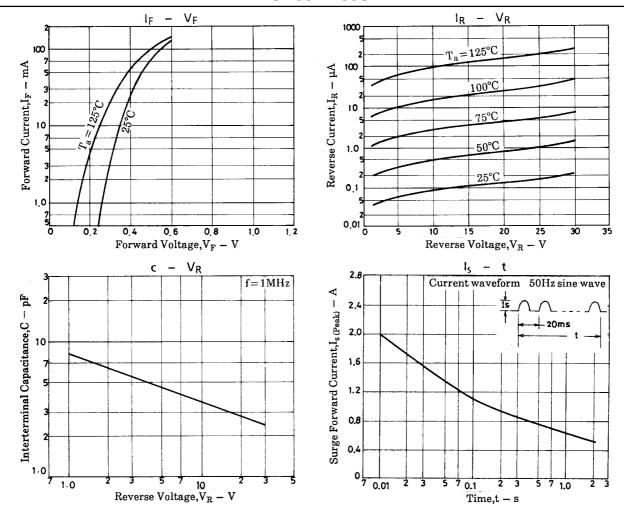
t_{rr} Test Circuiit



Electrical Connection



SB007W03S



- No products described or contained herein are intended for use in surgical implants, life-support systems, aerospace equipment, nuclear power control systems, vehicles, disaster/crime-prevention equipment and the like, the failure of which may directly or indirectly cause injury, death or property loss.
- Anyone purchasing any products described or contained herein for an above-mentioned use shall:
 - ① Accept full responsibility and indemnify and defend SANYO ELECTRIC CO., LTD., its affiliates, subsidiaries and distributors and all their officers and employees, jointly and severally, against any and all claims and litigation and all damages, cost and expenses associated with such use:
 - ② Not impose any responsibilty for any fault or negligence which may be cited in any such claim or litigation on SANYO ELECTRIC CO., LTD., its affiliates, subsidiaries and distributors or any of their officers and employees jointly or severally.
- Information (including circuit diagrams and circuit parameters) herein is for example only; it is not guaranteed for volume production. SANYO believes information herein is accurate and reliable, but no guarantees are made or implied regarding its use or any infringements of intellectual property rights or other rights of third parties.

This catalog provides information as of June, 1998. Specifications and information herein are subject to change without notice.