

COMPLEMENTARY SILICON POWER TRANSISTORS

- SGS-THOMSON PREFERRED SALESTYPES
- COMPLEMENTARY PNP NPN DEVICES
- MEDIUM VOLTAGE CAPABILITY
- SURFACE-MOUNTING TO-252 (DPAK) POWER PACKAGE IN TAPE & REEL (SUFFIX "T4")
- ELECTRICAL SIMILAR TO MJE340 AND MJE350

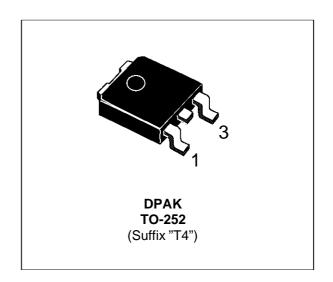
APPLICATIONS

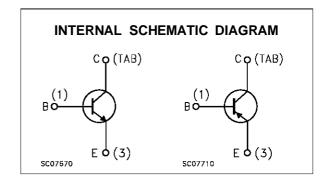
- SOLENOID/RELAY DRIVERS
- GENERAL PURPOSE SWITCHING AND AMPLIFIER

DESCRIPTION

The MJD340 and MJD350 form complementary NPN - PNP pairs.

They are manufactured using Medium Voltage Epitaxial Planar technology, resulting in a rugged high performance cost-effective transistor.





ABSOLUTE MAXIMUM RATINGS

Symbol	Parameter	Value	Unit	
		NPN	MJD340	
		PNP	MJD350	
V _{CBO}	Collector-Base Voltage (IE = 0)	·	300	V
V _{CEO}	Collector-Emitter Voltage (I _B = 0)		300	٧
V_{EBO}	Emitter-Base Voltage (IC = 0)		3	V
Ic	Collector Current		0.5	А
I _{CM}	Collector Peak Current (tp = 25 °C)		0.75	Α
P _{tot}	Total Power Dissipation at T _{case} ≤ 25 °C		15	W
T _{stg}	Storage Temperature		-65 to 150	°C
Tj	Max Operating Junction Temperature		150	°C

For PNP types voltage and current values are negative.

June 1997 1/5

THERMAL DATA

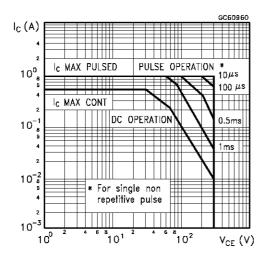
R _{thj-case}	Thermal	Resistance	Junction-case	Max	8.33	°C/W
R _{thj-amb}	Thermal	Resistance	Junction-ambient	Max	100	°C/W

ELECTRICAL CHARACTERISTICS (T_{case} = 25 °C unless otherwise specified)

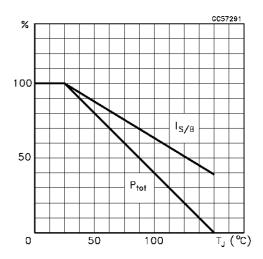
Symbol	Parameter	Test Conditions	Min.	Тур.	Max.	Unit
Ісво	Collector Cut-off Current (v _{bE} = 0)	V _{CB} = 300 V			0.1	mA
I _{EBO}	Emitter Cut-off Current (I _C = 0)	V _{EB} = 3 V			0.1	mA
V _{CEO(sus)}	Collector-Emitter Sustaining Voltage	I _C = 1 mA	300			V
h _{FE} *	DC Current Gain	$I_C = 50 \text{ mA}$ $V_{CE} = 10 \text{ V}$	30		240	

^{*} Pulsed: Pulse duration = 300 μs, duty cycle ≤ 2 %

Safe Operating Area

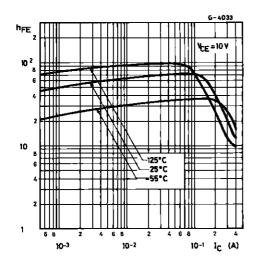


Derating Curve

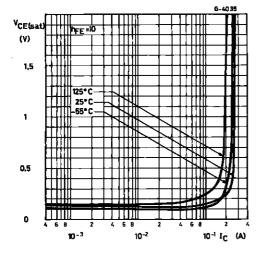


For PNP type voltage and current values are negative.

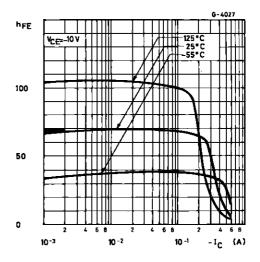
DC Current Gain (NPN type)



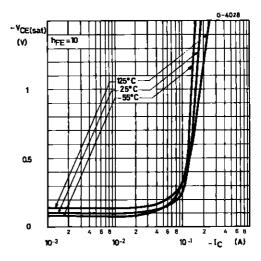
Collector Emitter Saturation Voltage (NPN type)



DC Current Gain (PNP type)

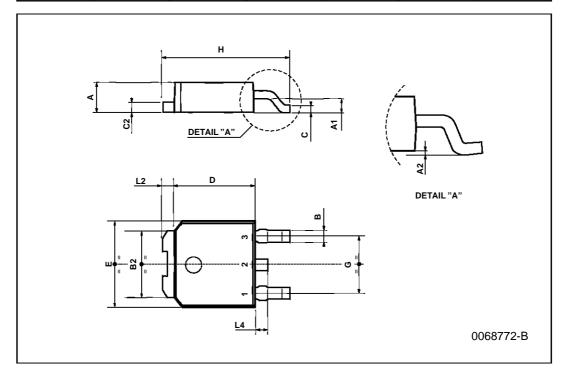


Collector Emitter Saturation Voltage (PNP type)



TO-252 (DPAK) MECHANICAL DATA

DIM.	mm			inch			
	MIN.	TYP.	MAX.	MIN.	TYP.	MAX.	
А	2.2		2.4	0.086		0.094	
A1	0.9		1.1	0.035		0.043	
A2	0.03		0.23	0.001		0.009	
В	0.64		0.9	0.025		0.035	
B2	5.2		5.4	0.204		0.212	
С	0.45		0.6	0.017		0.023	
C2	0.48		0.6	0.019		0.023	
D	6		6.2	0.236		0.244	
E	6.4		6.6	0.252		0.260	
G	4.4		4.6	0.173		0.181	
Н	9.35		10.1	0.368		0.397	
L2		0.8			0.031		
L4	0.6		1	0.023		0.039	



Information furnished is believed to be accurate and reliable. However, SGS-THOMSON Microelectronics assumes no responsability for the consequences of use of such information nor for any infringement of patents or other rights of third parties which may results from its use. No license is granted by implication or otherwise under any patent or patent rights of SGS-THOMSON Microelectronics. Specifications mentioned in this publication are subject to change without notice. This publication supersedes and replaces all information previously supplied. SGS-THOMSON Microelectronics products are not authorized for use as critical components in life support devices or systems without express written approval of SGS-THOMSON Microelectonics.

© 1997 SGS-THOMSON Microelectronics - Printed in Italy - All Rights Reserved

SGS-THOMSON Microelectronics GROUP OF COMPANIES

Australia - Brazil - Canada - China - France - Germany - Hong Kong - Italy - Japan - Korea - Malaysia - Malta - Morocco - The Netherlands - Singapore - Spain - Sweden - Switzerland - Taiwan - Thailand - United Kingdom - U.S.A

