

3.3V-5V 1 Mb (128K x 8) TIMEKEEPER[®] SRAW

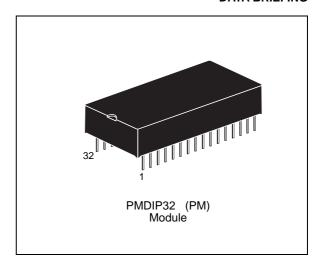
DATA BRIEFING

- INTEGRATED ULTRA LOW POWER SRAM, REAL TIME CLOCK, POWER-FAIL CONTROL CIRCUIT, BATTERY and CRYSTAL
- YEAR 2000 COMPLIANT
- BCD CODED YEAR, MONTH, DAY, DATE, HOURS, MINUTES and SECONDS
- BATTERY LOW WARNING FLAG
- AUTOMATIC POWER-FAIL CHIP DESELECT and WRITE PROTECTION
- WRITE PROTECT VOLTAGES (V_{PFD} = Power-fail Deselect Voltage):
 - M48T129Y: $4.20V \le V_{PFD} \le 4.50V$
 - M48T129V: $2.70V \le V_{PFD} \le 3.00V$
- CONVENTIONAL SRAM OPERATION; UNLIMITED WRITE CYCLES
- SOFTWARE CONTROLLED CLOCK CALIBRATION for HIGH ACCURACY APPLICATIONS
- 10 YEARS of DATA RETENTION and CLOCK OPERATION in the ABSENCE of POWER
- SELF-CONTAINED BATTERY and CRYSTAL in DIP PACKAGE
- MICROPROCESSOR POWER-ON RESET (Valid even during battery back-up mode)
- PROGRAMMABLE ALARM OUTPUT ACTIVE in the BATTERY BACK-UP MODE

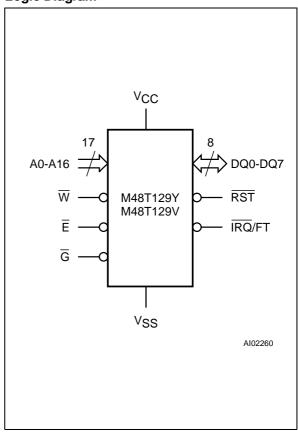
DESCRIPTION

The M48T129Y/129V TIMEKEEPER® RAM is a non-volatile 1,048,576 bit static RAM and real time clock organized as 131,072 words by 8 bits. System integration features include Programmable Alarms, Battery Low status Flag and a Power-on Reset. The special 32-pin DIP package provides a highly integrated battery back-up memory and real time clock solution.

The memory locations providing user accessible BYTEWIDE™ clock information are in the bytes with addresses 7FF1h and 7FF9h-1FFFh. These clock locations contain the century, year, month, date, day, hour, minute and second in 24 hour BCD format. Corrections for 28, 29 (leap year, including year 2000), 30, and 31 day months are made automatically. Reference the M48T201 data sheet for complete register map.

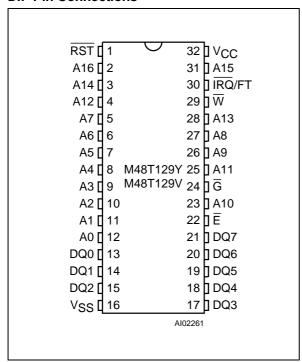


Logic Diagram



B48T129/802 1/2

DIP Pin Connections

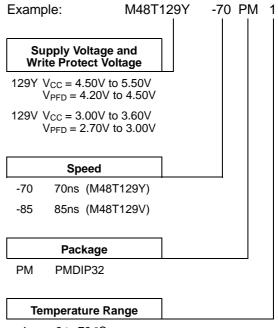


Signal Names

A0-A16	Address Inputs
DQ0-DQ7	Data Inputs / Outputs
Ē	Chip Enable Input
G	Output Enable Input
W	Write Enable Input
RST	Reset Output
ĪRQ/FT	Interrupt / Frequency Test Output
Vcc	Supply Voltage
V _{SS}	Ground

Ordering Information Scheme

For a list of available options or for further information on any aspect of this device, please contact the SGS-THOMSON Sales Office nearest to you.



1 0 to 70 °C

2/2