

DCE015

Silicon Epitaxial Planar Type

High-Speed Switching Diode

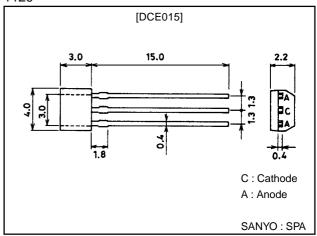
Features

- · Fast switching speed.
- · 2 diodes place in one package.

Package Dimensions

unit:mm

1129



Specifications

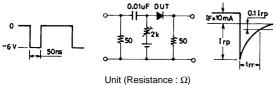
Absolute Maximum Ratings at Ta = 25°C

Parameter	Symbol	Conditions	Ratings	Unit
Peak Reverse Voltage	V _{RM}		75	V
Reverse Voltage	VR		50	V
Surge Current	I _{FSM}	1 μs	4	Α
Average Rectified Current	Io		100	mA
		Total Value	150	mA
Peak Forward Current	I _{FM}		300	mA
		Total Value	450	mA
Junction Temperature	Tj		125	°C
Storage Temperature	Tstg		-55 to +125	°C

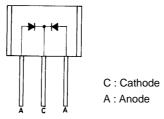
Electrical Characteristics at Ta = 25°C

Parameter	Symbol	Conditions	Ratings			Unit
			min	typ	max	Offic
Forward Voltage	٧ _F	I _F =10mA		0.75	1.0	V
		I _F =50mA		0.85	1.0	V
		I _F =100mA			1.2	V
Reverse Current	I _R	V _R =50V			100	nA
Interterminal Capacitance	С	V _R =0V, f=1MHz			7	pF
Reverse Recovery Time	t _{rr}	$I_F=10mA, V_R=6V, R_L=50\Omega, I_{rr}=0.1I_{rp}$			12	ns

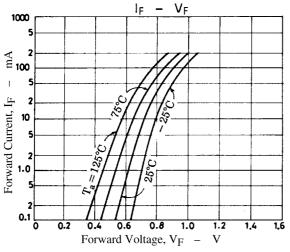
Reverse Recovery Time Test Circuit

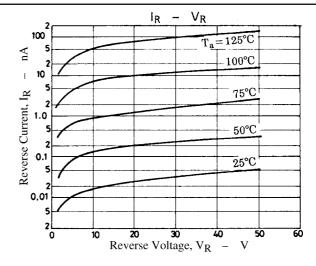


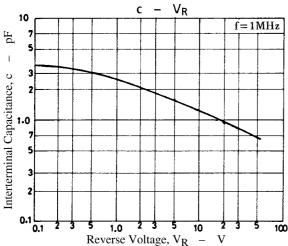
Eelectrical Connection



DCE015







- No products described or contained herein are intended for use in surgical implants, life-support systems, aerospace equipment, nuclear power control systems, vehicles, disaster/crime-prevention equipment and the like, the failure of which may directly or indirectly cause injury, death or property loss.
- Anyone purchasing any products described or contained herein for an above-mentioned use shall:
 - ① Accept full responsibility and indemnify and defend SANYO ELECTRIC CO., LTD., its affiliates, subsidiaries and distributors and all their officers and employees, jointly and severally, against any and all claims and litigation and all damages, cost and expenses associated with such use:
 - ② Not impose any responsibilty for any fault or negligence which may be cited in any such claim or litigation on SANYO ELECTRIC CO., LTD., its affiliates, subsidiaries and distributors or any of their officers and employees jointly or severally.
- Information (including circuit diagrams and circuit parameters) herein is for example only; it is not guaranteed for volume production. SANYO believes information herein is accurate and reliable, but no guarantees are made or implied regarding its use or any infringements of intellectual property rights or other rights of third parties.

This catalog provides information as of July, 1998. Specifications and information herein are subject to change without notice.