NPN Epitaxial Planar Silicon Transistor



2SC2999

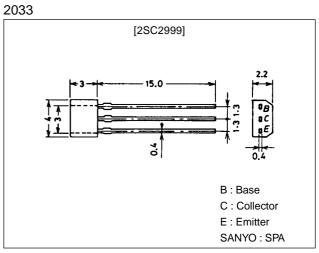
HF Amplifier Applications

Features

- · FBET series.
- \cdot Very small-sized package permitting sets to be small-sized and slim.
- \cdot High f_T (f_T=750MHz typ.) and small C_re (C_re=0.6pF typ).

Package Dimensions

unit:mm



Specifications

Absolute Maximum Ratings at Ta = 25°C

Parameter	Symbol	Conditions	Ratings	Unit
Collector-to-Base Voltage	V _{CBO}		25	V
Collector-to-Emitter Voltage	VCEO		20	V
Emitter-to-Base Voltage	V _{EBO}		3	V
Collector Current	۱ _C		30	mA
Collector Dissipation	PC		150	mW
Junction Temperature	Tj		125	°C
Storage Temperature	Tstg		-40 to +125	°C

Electrical Characteristics at Ta = 25°C

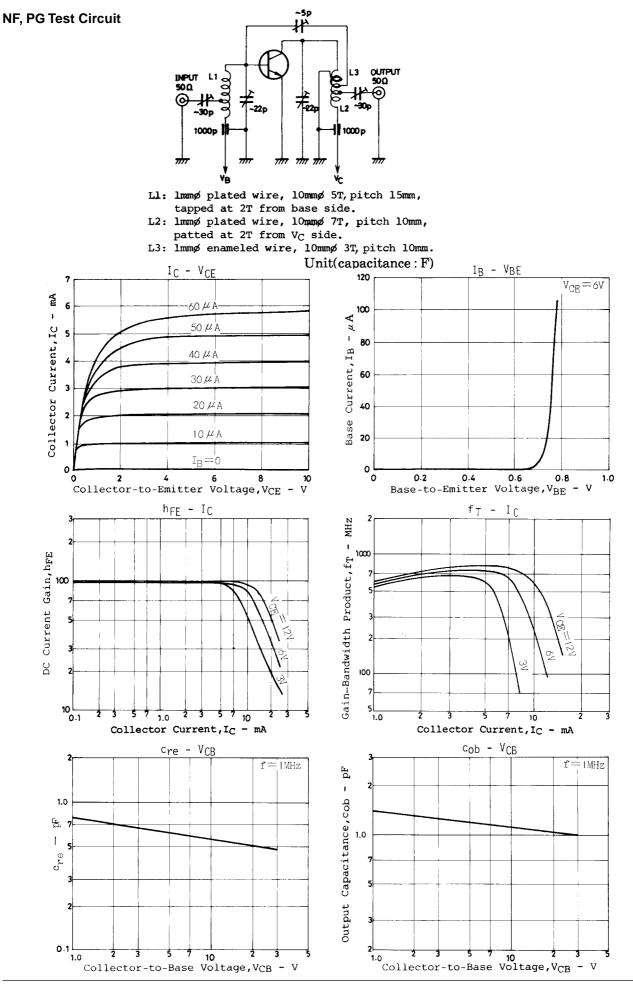
Parameter	Symbol	Conditions	Ratings			Unit
			min	typ	max	Unit
Collector Cutoff Current	ICBO	V _{CB} =10V, I _E =0			0.1	μΑ
Emitter Cutoff Current	IEBO	$V_{EB}=3V, I_{C}=0$			0.1	μΑ
DC Current Gain	h _{FE}	V _{CE} =6V, I _C =1mA	40*		200*	
Gain-Bandwidth Product	fT	V _{CE} =6V, I _C =4mA	450	750		MHz
Reverse Transfer Capacitance	C _{re}	V _{CB} =6V, f=1MHz		0.6	0.9	pF
Base-to-Collector Time Constant	rbb'C _C	V _{CE} =6V, I _C =1mA, f=31.9MHz			19	ps
Noise Figure	NF	V _{CE} =6V, I _C =1mA, f=100MHz		2.2		dB
Power Gain	PG	$V_{CE}=6V$, I _C =1mA, f=100MHz		28		dB

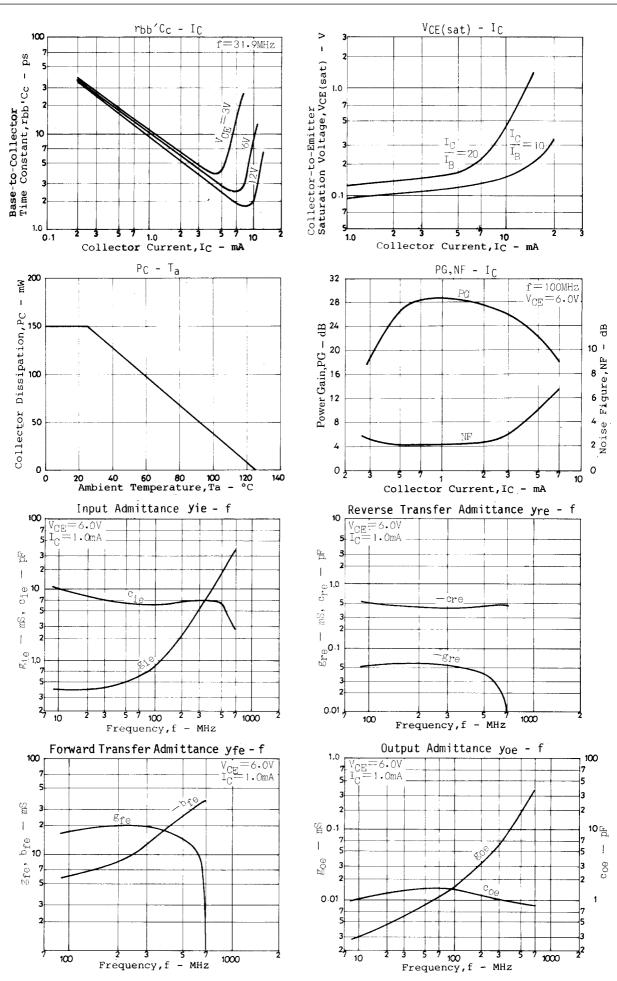
 \ast : The 2SC2999 are classified as follows according to h_{FE} at 1mA :

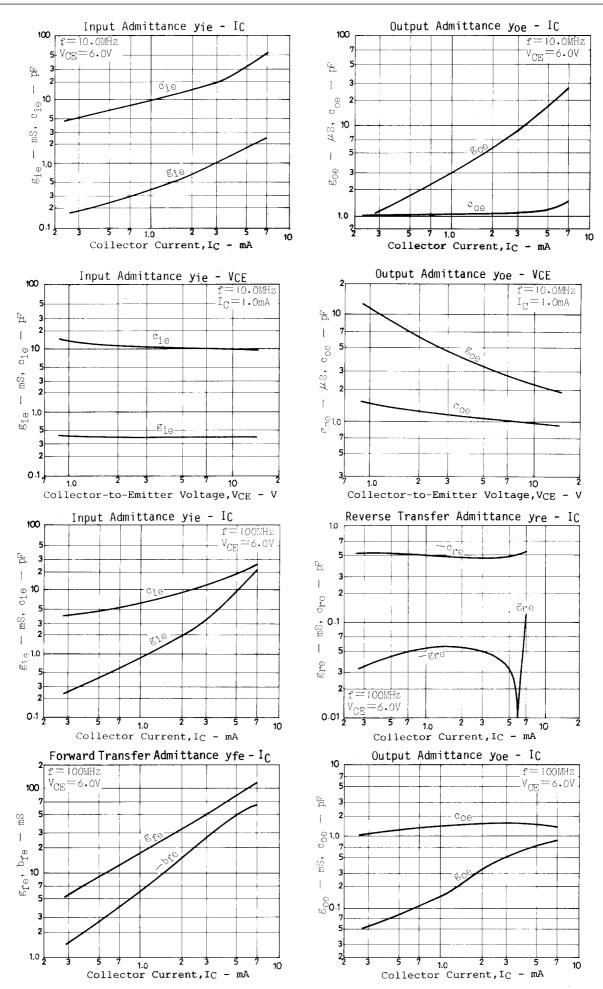
40 C 80 60 D 120 100 E 200

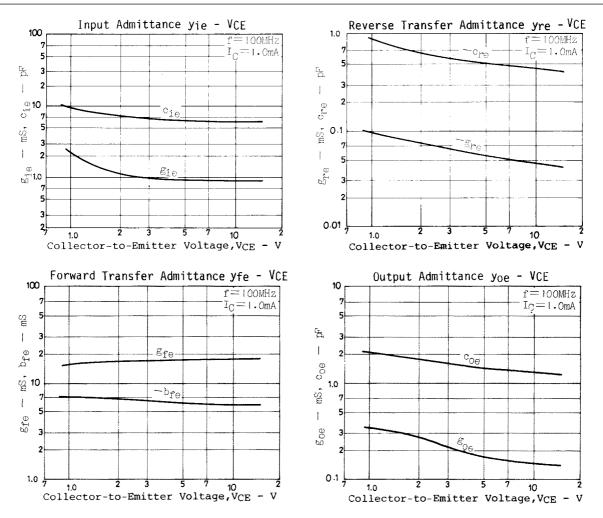
- Any and all SANYO products described or contained herein do not have specifications that can handle applications that require extremely high levels of reliability, such as life-support systems, aircraft's control systems, or other applications whose failure can be reasonably expected to result in serious physical and/or material damage. Consult with your SANYO representative nearest you before using any SANYO products described or contained herein in such applications.
- SANYO assumes no responsibility for equipment failures that result from using products at values that exceed, even momentarily, rated values (such as maximum ratings, operating condition ranges,or other parameters) listed in products specifications of any and all SANYO products described or contained herein.

SANYO Electric Co., Ltd. Semiconductor Bussiness Headquaters TOKYO OFFICE Tokyo Bldg., 1-10, 1 Chome, Ueno, Taito-ku, TOKYO, 110-8534 JAPAN









- Specifications of any and all SANYO products described or contained herein stipulate the performance, characteristics, and functions of the described products in the independent state, and are not guarantees of the performance, characteristics, and functions of the described products as mounted in the customer's products or equipment. To verify symptoms and states that cannot be evaluated in an independent device, the customer should always evaluate and test devices mounted in the customer's products or equipment.
- SANYO Electric Co., Ltd. strives to supply high-quality high-reliability products. However, any and all semiconductor products fail with some probability. It is possible that these probabilistic failures could give rise to accidents or events that could endanger human lives, that could give rise to smoke or fire, or that could cause damage to other property. When designing equipment, adopt safety measures so that these kinds of accidents or events cannot occur. Such measures include but are not limited to protective circuits and error prevention circuits for safe design, redundant design, and structural design.
- In the event that any or all SANYO products (including technical data, services) described or contained herein are controlled under any of applicable local export control laws and regulations, such products must not be exported without obtaining the export license from the authorities concerned in accordance with the above law.
- No part of this publication may be reproduced or transmitted in any form or by any means, electronic or mechanical, including photocopying and recording, or any information storage or retrieval system, or otherwise, without the prior written permission of SANYO Electric Co., Ltd.
- Any and all information described or contained herein are subject to change without notice due to product/technology improvement, etc. When designing equipment, refer to the "Delivery Specification" for the SANYO product that you intend to use.
- Information (including circuit diagrams and circuit parameters) herein is for example only ; it is not guaranteed for volume production. SANYO believes information herein is accurate and reliable, but no guarantees are made or implied regarding its use or any infringements of intellectual property rights or other rights of third parties.

This catalog provides information as of November, 1998. Specifications and information herein are subject to change without notice.